

# GSV1201E

DisplayPort 1.2 to HDMI 1.4 Converter with Embedded MCU

May, 2023

**Preliminary Product Specification** 

GScoolink Microelectronics Co., LTD. ©2022 All rights reserved.

# 1. General Description

## **1.1 General Information**

Gscoolink GSV1201E is a high-performance, low-power, USB Type-C Alternate Mode DisplayPort 1.2 to HDMI 1.4 converter. By integrating enhanced microcontroller and flash, GSV1201E has created a cost-effective solution that provides time-to-market advantages. The DisplayPort Receiver supports up to 21.6Gbps (HBR2, 4-lane) and HDMI Transmitter supports up to 9Gbps (TMDS, 3G3Lane). Integrated Power Delivery 3.0 controller handles Type-C CC interface for USB power management and DisplayPort mode entry. The superior architecture of GSV1201E provides economical smaller footprint solutions using QFN64, targeting application of Type-C Hub.

GSV1201E supports all DisplayPort SDP packets pass-through to HDMI output. HDCP 1.4 is implemented in GSV1201E for both DisplayPort Rx and HDMI Tx. Color Space Conversion, 444/422-420 Converter are supported at HDMI Tx in TMDS mode.

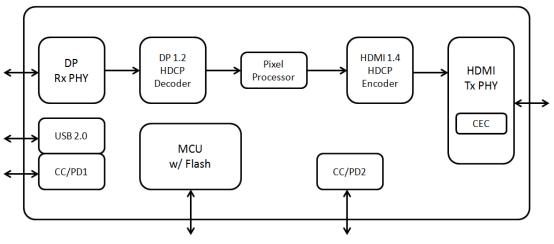


Figure 1. Top Diagram

The supported audio formats are listed in Table 1

Table 1.	Supported Audio Format
----------	------------------------

	Packet Type	Sampling Frequency (KHz)		
Packet ID		32/44.1/48/88.2/	256/352.8/384/	64/128
		96/176.4/192	512/705.6/768	
0x02	Audio Sample Packet	V		V
	(LPCM and Compressed Audio)	ř		ť

0x07	One Bit Audio Sample Packet	Y		
0x08	DST Audio Packet	Y		
0x09	High Bit-rate Audio Stream Packet	Y	Y	

## 1.2 Features

#### 1.2.1 DisplayPort Receiver

- Compliant with VESA DisplayPort 1.2
- Compliant with HDCP 1.4
- Support HBR2, HBR and RBR (5.4/2.7/1.62 Gbps)
- Flexible 1/2/4 lane Main-Link configuration
- Programmable Adaptive Equalization
- Support Full-Link Training and No-Link Training
- Support High Dynamic Range (HDR) and Dynamic/Static Metadata
- Support Horizontal Blanking Expansion up to 4K@60Hz format
- Support Forward Error Correction (FEC)
- Embedded arbitrary EDID and MCCS
- Support Spread Spectrum Clock (SSC)

#### 1.2.2 HDMI Transmitter

- Compliant with HDMI 1.4b
- Compliant with HDCP 1.4
- Data rate up to 9Gbps (TMDS 3Gbps/3 Lane)
- Programmable Voltage Swing, Slew-Rate and Pre-emphasis
- Support AC-coupling on TMDS
- Support Color Space Converter
- Support HDR (HDR10/HDR10+/Dolby Vision/HLG)
- Hardware CEC Engine for Low Level protocol decoding
- 5V tolerance on DDC/HPD/CEC pins

#### 1.2.3 USB Type-C Interface

Dual USB Power Delivery 3.0 Compliant controller

- 4 Configuration Channels (CC) with on-chip Rp/Rd resistors
- Dual Role Power Port (DRP)
- Fast Role Swap
- USB 2.0 Billboard Enumeration

#### 1.2.4 System Features

- Embedded internal MCU and Flash
- External 25MHz Crystal required
- Available Pins for UART/Timer/GPIO
- Temperature Sensor Monitoring Circuit

## 1.3 Chip Application Modes

### 1.3.1 DP to HDMI Conversion in Type-C Hub Application

Based on the DisplayPort input and output requirement, GSV1201E can output in HDMI 1.4 mode for the best compatibility in 4K/2K timings.

After CC/PD controller tunes Type-C UFP into Alternative DP mode, GSV1201E handles Type-C UFP's TX/RX/SBU for DisplayPort to HDMI conversion. GSV1201E's internal USB 2.0 controller can enumerate Billboard for source identification.

Using another embedded CC/PD controller, Type-C DFP can provide power supplied from Type-C UFP VBUS.

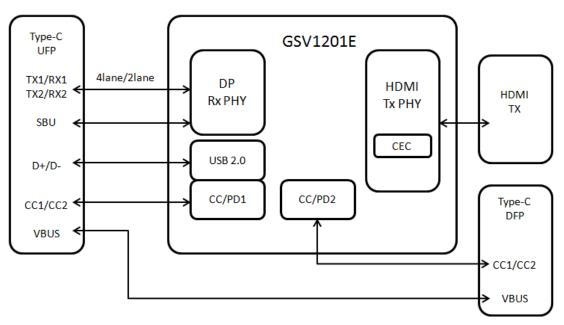


Figure 2. DisplayPort to HDMI TMDS mode Conversion in Hub Application

MILLIMETER

MIN NOM MAX

0.75 0.80

0.02

7.90 8.00 8.10

6. 10 6. 20 6. 30 0. 40BSC

6.00BSC

6.10 6.20 6.30

6.00BSC

0.30 0.35 0.40

258\*258

7.90 8.00

0.45 0.50 0.55

0.20

0.05

8.10

0.70

0.15 0.20 0.25 0.18 0.20 0.25

SYMBOL

A

A1

b

c D

D2

e Nd

Е

E2

Ne

L

Κ

h

载体尺寸 (mil)

# 4. Package Information

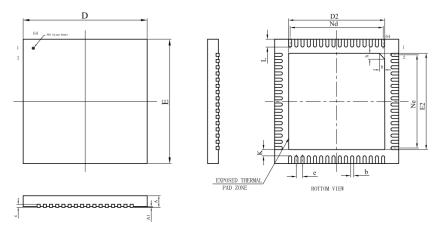


Figure 7. Package Dimensions (QFN64)

# 5. Ordering Guide

Part Number.	Temperature Range	Package Description	Packing Type
GSV1201E	0°C to +70°C	QFN64	Tray